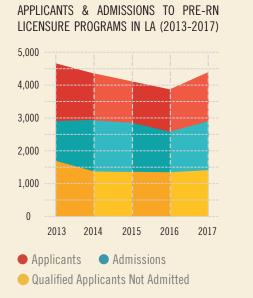


Ο U Ι S Ι Α Ν Α С Е Ν ΤЕ R F R 0 Ν RS U ING



2017 NURSING EDUCATION CAPACITY AND 2016 NURSING SUPPLY IN LOUISIANA SNAPSHOT

PRE-RN EDUCATION CAPACITY

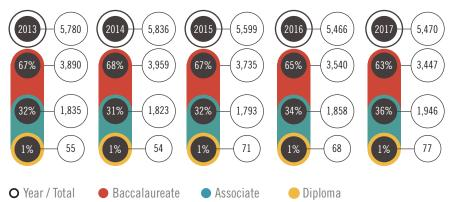


Reasons Why Qualified Applicants Are Not Admitted to Pre-RN Licensure Programs in Louisiana **Budgeted Faculty** Position Not Available **Qualified Faculty** Not Available Faculty Salary Not Competitive

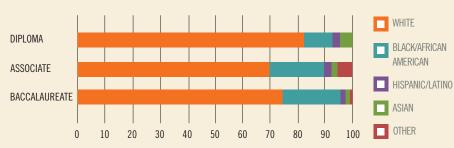
176 (23%) FACULTY CURRENTLY **TEACHING IN LOUISIANA'S PRE-RN** LICENSURE PROGRAMS ARE 61+ YEARS.

23%

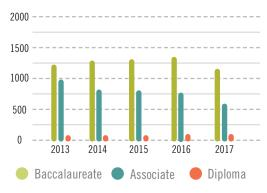
PRE-RN LICENSURE PROGRAMS ENROLLMENT IN LA (2013-2017)



RACIAL DISTRIBUTION OF GRADUATES FROM PRE-RN LICENSURE PROGRAMS IN LA



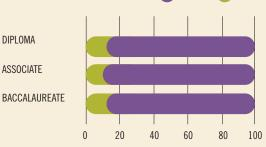
GRADUATES OF PRE-RN LICENSURE PROGRAMS IN LA ACCORDING TO PROGRAM TYPE (2013-2017)



GENDER OF PRE-RN GRADUATES FEMALE

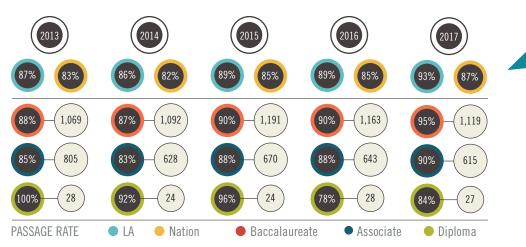
DIPLOMA

ASSOCIATE



MALE

SUMMARY PERFORMANCE OF FIRST-TIME CANDIDATES GRADUATING FROM PRE-RN LICENSURE PROGRAMS IN LA ON NCLEX-RN (2013-2017)



The passage rate on the **NCLEX-RN** for graduates from Louisiana's pre-RN licensure programs continues to exceed that of the nation.

RN TO BSN EDUCATION CAPACITY

RN TO BSN PROGRESSION IN LOUISIANA'S SCHOOLS OF NURSING

Between 2012 and 2017 there was a 131% increase in the number of students accepted for admission into RN-BSN Programs in Louisiana, a 150% increase in the number enrolled, and a 233% increase in the number of graduates from Louisiana's RN-BSN programs.

SCHOOLS OF NURSING 1 500 1.000 ADMITTED 500 ENROLLED GRADUATES ٥ 2012 2013 2017 2014 2015 2016

RN TO BSN PROGRESSION IN LOUISIANA'S

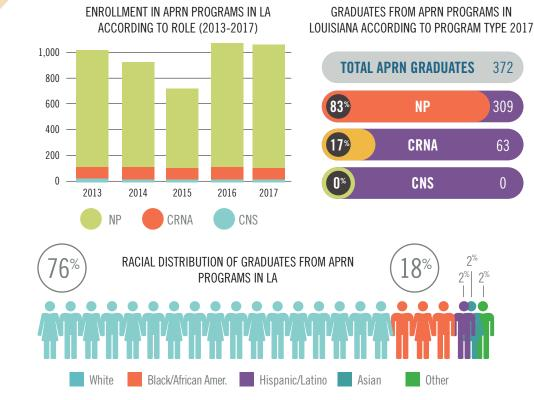
372

309

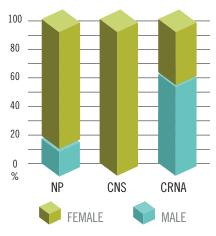
63

0

APRN EDUCATION CAPACITY



GENDER OF GRADUATES FROM APRN PROGRAMS IN LA (2017)





RN SUPPLY


REFLECTS 2016 DATA OBTAINED DURING THE 2017 LICENSURE RENEWAL PERIOD



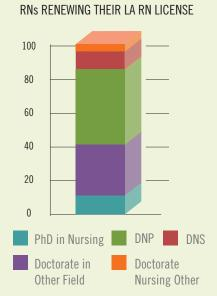
61,053 RNs renewed their license to practice in Louisiana—53,699 were LA Residents

17% (9,148) of **RNs RFNFWING** THEIR LICENSE WERE **60**+ YEARS OLD

GENDER DISTRIBUTION OF LICENSED **REGISTERED NURSES RESIDING IN LA**

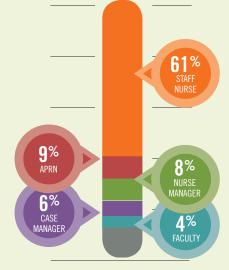



30,310 of the RNs renewing their license in 2016 had a baccalaureate or higher degree in nursing



TYPES OF DOCTORATES HELD BY LICENSED

TOP 5 POSITIONS HELD BY RNS RENEWING THEIR LICENSE





Primary Employment Specialty Practice Areas Reported by RNs Residing in LA (2016)

SPECIALTY AREA

Acute Care / Critical Care	5,388	11%
Anesthesia	1,413	3%
Community Health	471	1%
Dialysis / Nephrology	976	2%
Emergency Room / Trauma	3,394	7%
Adult Health / Adult Family Health / Primary Care	2,863	6%
Geriatrics / Gerontology	1,834	4%
Home Health	2,219	5%
Maternal Child	2,162	4%
Medical-Surgical	5,442	11%
Pediatrics / Neonatal	3,404	7%
Occupational Health	321	1%
Oncology	1,067	2%
OR / PACU / Perioperative	3,065	6%
Palliative Care	560	1%
Psych-Mental Health / Substance Abuse	1,955	4%
Public Health	355	1%
Rehab	736	2%
School Health	688	1%
Cardiology	1,944	4%
Genetics	33	<1%
Informatics / IT	391	1%
Neurology / Neurosurgical	432	1%
Orthopedic	541	1%
Radiology	185	<1%
Urologic	134	<1%
Women's Health	840	2%
Other	5,304	11%
TOTAL	48,117	

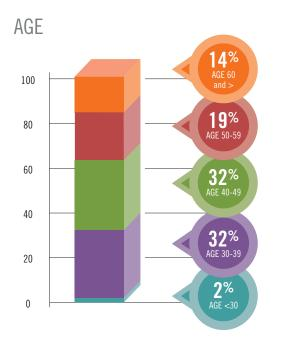
APRN SUPPLY REFLECTS 2016 DATA OBTAINED DURING THE 2017 LICENSURE RENEWAL PERIOD



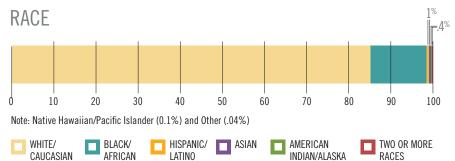
(4,959) of the 5,384 APRNs renewing their license reported LA as their State of Residence

GENDER





NATIVE



EMPLOYMENT

AMERICAN



41% of APRNs Renewing their License in 2016 worked in Hospitals and **26%** worked in Ambulatory Care/Clinics

FOR ADDITIONAL INFORMATION, PLEASE CONTACT THE LSBN-CENTER FOR NURSING AT LCN@LSBN.STATE.LA.US.

A FULL REPORT IS AVAILABLE AT HTTP://LCN.LSBN.STATE.LA.US/ 7.30.2018

Primary Employment Specialty Practice Areas Reported by APRNs Residing in LA (2016)

SPECIALTY AREA

Acute Care / Critical Care	135	3%
Anesthesia	1,277	26%
Community Health	30	1%
Dialysis / Nephrology	46	1%
Emergency Room / Trauma	197	4%
Adult Health / Adult Family Health / Primary Care	1,354	28%
Geriatrics / Gerontology	121	3%
Home Health	16	<1%
Maternal Child	52	1%
Medical-Surgical	70	1%
Pediatrics / Neonatal	260/142 402	8%
Occupational Health	47	1%
Oncology	65	1%
OR / PACU / Perioperative	18	<1%
Palliative Care	26	1%
Psych-Mental Health / Substance Abuse	170	4%
Public Health	18	<1%
Rehab	18	<1%
School Health	30	1%
Cardiology	153	3%
Genetics	1	<1%
Informatics / IT	4	<1%
Neurology / Neurosurgical	59	1%
Orthopedic	66	1%
Radiology	3	<1%
Urologic	18	<1%
Women's Health	145	3%
Other	297	6%
TOTAL	4,838	



3,155 of APRNs Residing in LA have Prescriptive Authority