

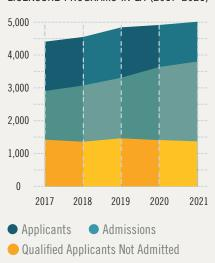
LOUISIANA R 0 URSING



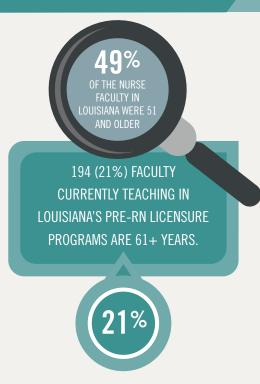
### 2021 SNAPSHOT OF NURSING EDUCATION CAPACITY AND NURSING SUPPLY IN LOUISIANA

# PRE-RN EDUCATION CAPACITY

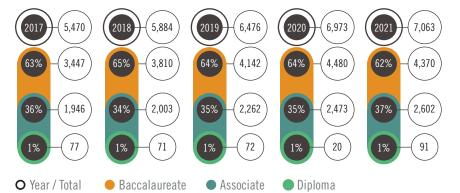
### APPLICANTS & ADMISSIONS TO PRE-RN LICENSURE PROGRAMS IN LA (2017-2021)





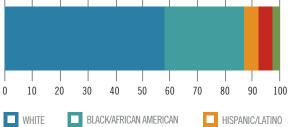


#### PRE-RN LICENSURE PROGRAMS ENROLLMENT IN LA (2017-2021)





RACIAL DISTRIBUTION OF STUDENTS ENROLLED



OTHER







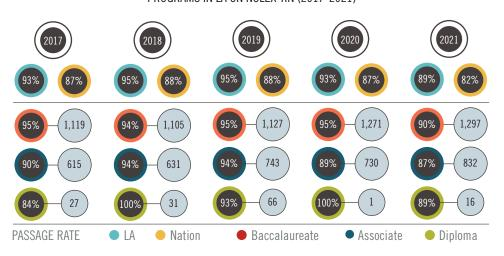
GENDER OF STUDENTS ENROLLED IN PRE-RN LICENSURE PROGRAMS IN LA



ASIAN



### SUMMARY PERFORMANCE OF FIRST-TIME CANDIDATES GRADUATING FROM PRE-RN LICENSURE PROGRAMS IN LA ON NCLEX-RN (2017-2021)



The passage rate on the NCLEX-RN for graduates from Louisiana's pre-RN licensure programs continues to exceed that of the nation.

606

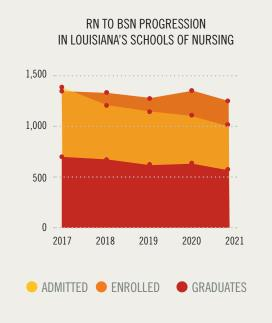
543

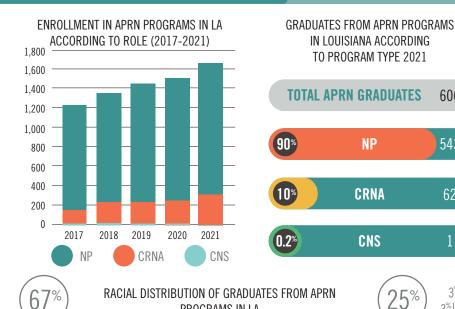
62

Other

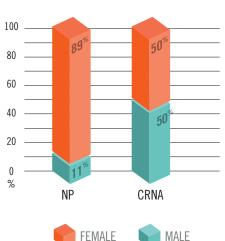
### RN TO BSN EDUCATION CAPACITY

### APRN EDUCATION CAPACITY









PROGRAMS IN LA

Black/African Amer. Hispanic/Latino



## PERFORMANCE OF APRN GRADUATES **ON CERTIFICATION EXAMS**

In 2021 three hundred and fifty (350) candidates successfully passed their certification exams resulting in a 94.34% passage rate for the state.






(60,649) of the 65,131 RNs with an active license to practice in Louisiana resided in Louisiana.

16% (9,817)
OF LICENSED RNS
RESIDING IN LA
WERE 60+
YEARS OLD

GENDER DISTRIBUTION OF LICENSED REGISTERED NURSES RESIDING IN LA



(79%)

RACIAL DISTRIBUTION OF LICENSED REGISTERED NURSES RESIDING IN LA — RESPONDENTS 60,627



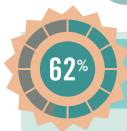


Amer. Indian/Alaska Native

Native Hawaiian/Pacific Islander

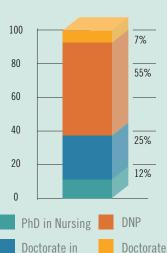


Percentage of Licensed RNs In LA That Are Of Hispanic Origin



37,392 of all RNs residing in LA in 2021 had a baccaluareate or higher degree in nursing

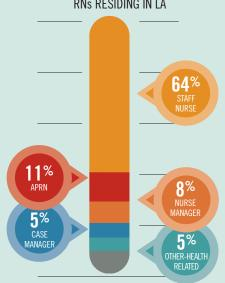





Nursing Other

Other Field

# TOP 5 POSITIONS HELD BY LICENSED RNs RESIDING IN LA





### Top Six Primary Employment Specialty Practice Areas Reported by RNs Residing in LA (2021)

### SPECIALTY AREA

Acute Care / Critical Care	6,374	12%
Medical-Surgical	5,864	11%
Other-Clinical Specialties	5,239	10%
Adult Health / Adult Family	4,231	8%
Emergency Room / Trauma	3,846	7%
OR / PACU / Perioperative	3,641	7%

# EMPLOYMENT DISTRIBUTION OF LICENSED RNs RESIDING IN LA

74% FULL-TIME NURSING

7% PART-TIME NURSING

(7%) PER DIEM NURSING

UNEMPLOYED NOT SEEKING WORK
AS A NURSE

3% RETIRED

 $\left(3^{st}
ight)$  not working in nursing

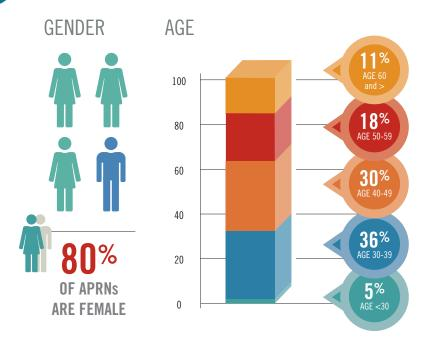
2% UNEMPLOYED SEEKING WORK

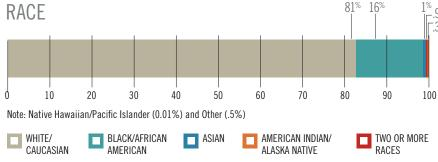
(.5%) VOLUNTEERS






(7,072) of the 8,284 licensed APRNs reported LA as their State of Residence





### **EMPLOYMENT**





37% of Licensed APRNs in LA worked in Hospitals and30% worked in Ambulatory Care/Clinics

FOR ADDITIONAL INFORMATION, PLEASE CONTACT THE LSBN-CENTER FOR NURSING AT LCN@LSBN.STATE.LA.US.

A FULL REPORT IS AVAILABLE AT HTTP://LCN.LSBN.STATE.LA.US/5.30.2022

# Top Six Primary Employment Specialty Practice Areas Reported by APRNs Residing in LA (2021)

#### SPECIALTY AREA

Adult Health / Adult Family	2,153	32%
Anesthesia	1,368	20%
Psych-Mental Health/ Substance Abuse	357	5%
Pediatrics	348	5%
Acute Care / Critical Care	280	4%
Emergency Room / Trauma	240	4%



# PRIMARY ROLE AS AN ADVANCED PRACTICE REGISTERED NURSE RESIDING IN LA

	TOTAL APRNs	6,768
77%	CNP	5,226
20%	CRNA	1,382
2%	CNS	104
1%	CNM	56

